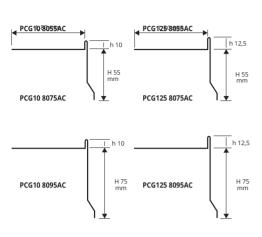
PROTERRACE

POLISHED STAINLESS STEEL AISI 304/1.4301-V2A

PROTERRACE PCG is an edging profile in polished stainless steel INOX AISI 304/1.4301-V2A designed to protect the edges of the tiles laid on terraces and balconies and to allow a correct water discharge. The profile is equipped with a punched flange that ensures its fixing to the support. The flange is also provided with small holes that allow the momentary fixing of the profile with nails. The availability of special pieces such as external corners and junctions make **PROTERRACE PCG** a much sought after and easy to lay profile.

The product is also available on request in **BENDABLE VERSION**





POLISHED STAINLESS STEEL AISI 304/1.4301-V2A with protective film bar length 2,7 lm - pack. 5 Pcs - 13,5 lm (H 55 mm - 18,9 lm)

		- , -	,
Article	hxHxLmm		
PCG10 8055AC	10 x 55 x 80		
PCG10 8075AC	10 x 75 x 80		
PCG10 8095AC	10 x 95 x 80		
PCG125 8055AC	12,5 x 55 x 80		
PCG125 8075AC	12,5 x 75 x 80		
PCG125 8095AC	12,5 x 95 x 80		



GING10 55AC/75AC/95AC/10 GING125 55AC/75AC/95AC/10

PROBAND FIX (P.186).

engrave the metal close to the vertical side 2) bend the profile with the help of a template: JOINTS - pack. 10 Pcs **Article**

1. Choose "PROTERRACE PCG" according to the tile thickness. 2. Fix the external corners to the screed with nails taking care to separate them at least 1 cm from it. 3. Cut "PROTERRACE PCG"

to the desired length. Lay the profile and fix it with nails. Connect

it with the corners using the junctions. **4.** Apply the desired waterproofing system. **5.** Lay the tiles, leaving about 5 mm between tiles and profile. 6. Seal the space between tiles and profile with

PROFILE BENDING: 1) Cut the anchoring flange into sections and

EXAMPLES AND INSTRUCTIONS FOR LAYING METHODS



EXTERNAL CORNERS - pack. 10 Pcs

Article	
AEPG10 55AC/75AC/95AC/10	
AEPG125 55AC/75AC/95AC/10	

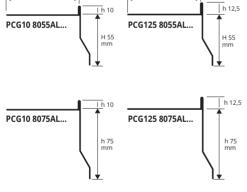
* Corners and joints of the on demand profiles are also on demand

PROTERRACE PCG

VARNISHED/COATED ALUMINIUM

AEPG exteri corner (welded)

> **PROTERRACE PCG** is an edging profile designed to protect the edges of the tiles laid on terraces and balconies and to allow a correct water discharge. The profile is equipped with a punched flange that ensures its fixing to the support and which is also provided with small holes that allow the momentary fixing of the profile with nails. The availability of special pieces such as external corners and junctions make PROTERRACE PCG a much sought after and easy to lay profile. To reach a right connection between profile and the waterproofing system it's needed to use PROBAND 150 with PROBAND KOLL/AB. The product is also available on request with a SPECIAL SEASIDE PRE-TREATMENT which increases its resistance to corrosion when installed at sea front environments. The product is also available on request in BENDABLE VERSION





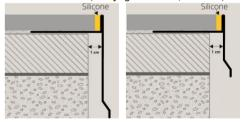
bar length 2,7 lm - pack. 5 Pcs - 13,5 lm (H 55 mm - 18,9 lm)

Article	hxHxLmm	
PCG10 8055AL	10 x 55 x 80	
PCG10 8055ALG	10 x 55 x 80	
PCG10 8075AL	10 x 75 x 80	
PCG10 8075ALG	10 x 75 x 80	
PCG10 8095AL	10 x 95 x 80	
PCG10 8095ALG	10 x 95 x 80	
PCG125 8055AL	12,5 x 55 x 80	
PCG125 8075AL	12,5 x 75 x 80	
PCG125 8095AL	12,5 x 95 x 80	

Available in the colours: BF - GF - A - TF (G only PCG10 8055ALG).

EF-C-B-G-T-E on demand.
The code of the selected colour must be added to the article code.
E.g.: PCG10 8055AL... (white) PCG10 8055ALB.

EXEMPLES OF LAYING (for laying instructions, see above)



EXTERNAL CORNERS - pack. 10 Pcs

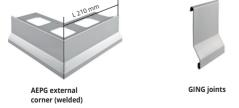
Article	
AEPG10 55AL/75AL/95AL/10	
AEPG125 55AL/75AL/95AL/10	

JOINTS - pack. 10 Pcs

Article	
GING10 55AL/75AL/95AL/10	
GING125 55AL/75AL/95AL/10	



Also available in curvable version



HOW TO REQUEST SEASIDE TREATMENT When placing your order please add S to the article's number Example: PCG10 8055ALGF (seaside) = PCG10 8055ALGFS



COLOURS ON DEMAND

GOFFRATI		SEMIGLOSSY				
	EF - Beige (1019)	C - Corten	B - White (9010)	G - Grey (7038)	E - Beige (1019)	T - Dark brown (8019)





