
PROSTAIR ACC

BRUSHED STAINLESS STEEL AISI 304/1.4301-V2A

PROSTAIR ACC is steps protecting technical profile, designed and conceived to make the step scales made of ceramic, porcelain stoneware and others nonskid and non-slip ones; it's to be applied before the step laying process. Manufactured in aisi 304/1.4301-V2A glazed stainless steel, with the superior side level crimped in order to increase its adhesion. It replaces special ceramic elements in refined, resistant and economic way. It is compulsory in public places for the accident prevention. It is recommended for elegant, refined industrial, commercial and private environments: available in H 4,5-6-8-10-12,5-15 mm versions. Combining with the entire series of steel profiles recommended.

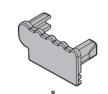




END CAP IN VARNISHED PLASTIC BRUSHED STAINLESS STEEL EFFECT pack. 2 Pcs (1 right and 1 left) Article H mm

	Α	rti	cle	H mm			
PTRACS 045			15	4,5			*
PTRACS 06			5	6			*
P	TRAC	30 8	3	8			
P	TRAC	S 10)	10			
P	TRAC	5 12	25	12,5			
P	TRAC	S 15	5	15			
Ava	ailable	in	Brushed	STAINLESS	STEEL	AISI	316L/1.440-V4A





4.5 ÷ 15

(minimum quantity order 100 pcs - price to be agreed. Production delay 4/5 weeks)

EXAMPLES OF LAYING

H 8 mm

H 10 mm

PTRACS 125

H 12,5 mm

PTRACS 15

H 15 mm



LAYING INSTRUCTIONS

1. Choose the PROSTAR ACC of the desired height and material on the basis of the tile (steps) thickness. 2. Fix the first rising part laying it down at its appropriate and definitive level. 3. Fill completely the empty spaces under the profile with the tile adhesive. 4. Spread empty spaces under the profile with the tile adhesive. 4. Spread out the adhesive on the tread, lay down the profile with its cut base immersed completely in adhesive and align it so that the profile covers the riser tile edge. 5. Lay down the tread tiles and align them with the superior grazing part of the profile by drawing its back close and filling the inner space with the adhesive

COLOURS

TPTRACS/1

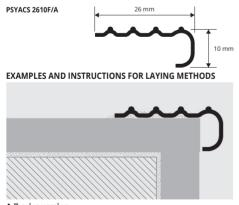


SUITABLE FOR USE IN CONTACT WITH FOODSTUFFS

PROSTYLE 2610

BRUSHED STAINLESS STEEL AISI 304/1.4301-V2A SELF ADHESIVE OR PUNCHED

PROSTYLE 2610 is steps protecting technical profile, designed and conceived to keep the step scales made of ceramic, porcelain stoneware, wood, marble and others nonskid and non-slip ones; it's to be applied after the step laying process or in the already present rooms. Manufactured in aisi 304/1.4301-V2A glazed stainless steel, with the superior side level crimped in order to increase its adhesion. It replaces special ceramic elements in refined, resistant and economic way. It's ideal for the edges protection and screening as well as of the corner between the rising and the tread which is the point of the greatest strain. It is compulsory in public places for the accident prevention. It is recommended for elegant, refined industrial, commercial and private environments. Available in drilled version or in with adhesive one.



1. Choose the suitable profile and cut it to the necessary length. 2. Degrease, wash and clean the solid surface thoroughly. 3. Remove the protective paper from the adhesive. 4. Lay the profile by applying pressure evenly over the whole surface without using

Punched version

1. Choose the suitable profile and cut it to the necessary length 2. Mark the position of the holes using the existing holes in the profile as reference. 3. Insert the screw anchors into the drilled holes. 4. Fix the profile using flathead screws suitable for the relative slots in the profile



BRUSHED STAINLESS STEEL AISI 304/1.4301-V2A PUNCHED with protective film - bar length 2,7 lm - pack. 20 Pcs - 54 lm - 10/10mm

PSYACS 2610F			10			
Available	in	Brushed	STAINLESS	STEEL	AISI	316L/1.440-

H mm

(minimum quantity order 100 pcs - price to be agreed. Production delay 4/5 weeks)



BRUSHED STAINLESS STEEL AISI 304/1.4301-V2A WITH ADHESIVE with protective film - bar length 2,7 lm - pack. 20 Pcs - 54 lm - 10/10mm

Article	H mm	
PSYACS 2610A	10	

COLOURS



SUITABLE FOR USE IN CONTACT WITH FOODSTUFFS

* = Production on demand with minimum quantity of 200 pcs. Production delay 4/5 weeks. Price to be agreed

🜟 = Production on demand with minimum quantity of 100 pcs. Production delay 4/5 weeks. Price to be agreed

